

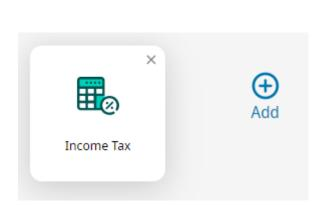
## Changing your Income Tax Withholding in UKG

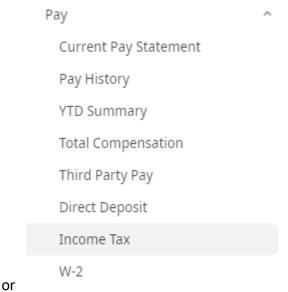
#### **Changing your Income Tax Withholding in UKG**

Income taxes are assigned in UKG based upon your home address. If anything was missed in your onboarding paperwork or if you change states in the future, you can follow the steps below in UKG to modify your state and/or federal taxes.

These changes must be made in UKG. If you have any difficulty logging into UKG, please email <u>support@ptsolutions.com</u> for account reset assistance.

Click on the Income Tax quick link (you may need to add it) on the UKG home page, or navigate to the UKG menu -> Myself -> Pay -> Income Tax





Under "Things I Can Do" click on "Add/Change Withholding Form"

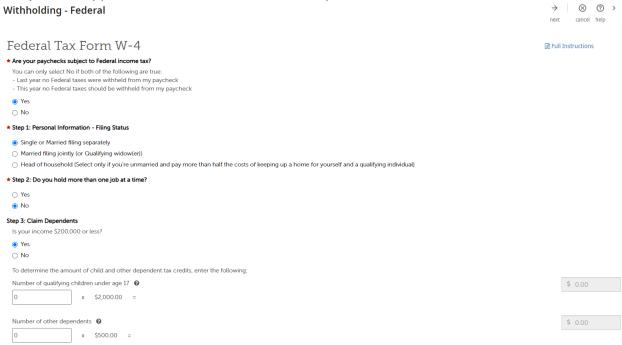
# Things I Can Do For This Page <u>Add/Change Withholding Form (W-4)</u> Elect Deferral of Social Security Taxes



# Choose which form you would like to Add/Change Add/Change Withholding Form (W-4)

Description	Form
Federal	<ul> <li>Employee's Withholding Certificate (W-4)</li> <li>Certificado de Retenciones del Empleado (W-4(SP))</li> <li>Employee's Withholding Certificate (W-4 (Non-Resident Alien))</li> </ul>
Georgia	Georgia (G-4)

### Complete all applicable sections on the Tax Form questionnaire and click next:



Review your new withholding election, check the required acknowledgement, and click "Sign & Save".



You may save or print a completed form for your records.

Please reach out to hr@ptsolutions.com or payroll@ptsolutions.com with any questions regarding taxes or tax elections.